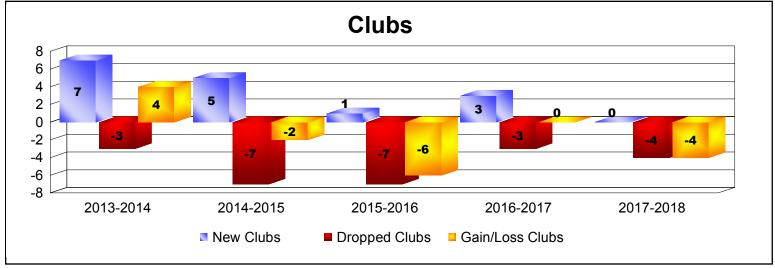
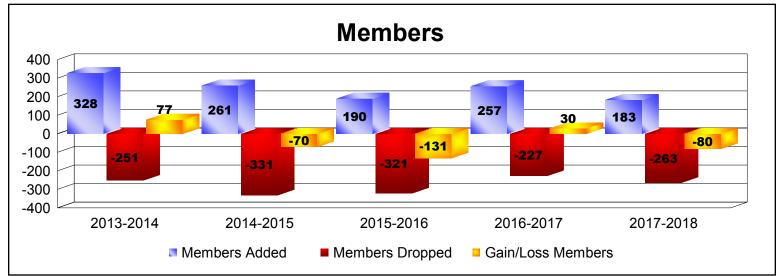
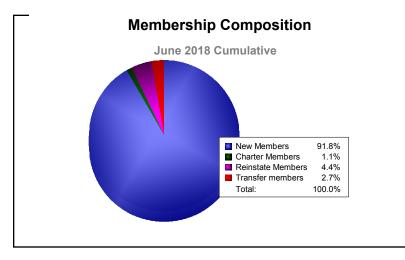
District 2 X2

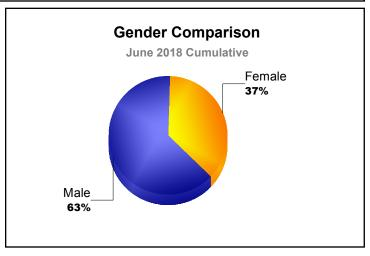
As of June 2018 Cumulative

| Year | New Clubs | Dropped Clubs | Gain/ Loss Clubs | New Members | Charter Members | Reinstate Members | Transfer Members | Total Member Added | Total Members Dropped | Gain/ Loss Members |
|-----------|--------------|------------------|------------------------|----------------|--------------------|----------------------|---------------------|--------------------------|-----------------------------|--------------------------|
| 2013-2014 | 7 | -3 | 4 | 136 | 172 | 9 | 11 | 328 | -251 | 77 |
| 2014-2015 | 5 | -7 | -2 | 118 | 121 | 9 | 13 | 261 | -331 | -70 |
| 2015-2016 | 1 | -7 | -6 | 140 | 31 | 8 | 11 | 190 | -321 | -131 |
| 2016-2017 | 3 | -3 | 0 | 176 | 64 | 7 | 10 | 257 | -227 | 30 |
| 2017-2018 | 0 | -4 | -4 | 168 | 2 | 8 | 5 | 183 | -263 | -80 |
| Average | 3 | -5 | -2 | 148 | 78 | 8 | 10 | 244 | -279 | -35 |









MBR0065 Page 1 of 1 8/27/2018 9:26:42AM